# Behavioral Tracking in E-Learning by Using Learning Styles Approach

Amira Fatiha Baharudin<sup>1</sup>, Noor Azida Sahabudin<sup>\*2</sup>, Adzhar Kamaludin<sup>3</sup> Faculty of Computer Systems & Software Engineering, Universiti Malaysia Pahang, 26300 Gambang, Pahang, Malaysia \*Corresponding author, e-mail: azida@ump.edu.my

#### Abstract

Currently, e-learning is becoming an option as it can save the cost of education, time, and more flexible in its implementation. The main problem that arises is how to create e-learning content that is interesting and really fit the needs of the users. One way that can be done to optimize the content of e-learning is to analyze the user behavior. This study aims to analyze user (student) behavior in KALAM UMP, based on logs report (activity history), which is often called as behavioral tracking. First, the learning style of the students is determined based on Honey and Mumford Learning Styles Model by using Learning Styles Questionnaire. The analysis is done using SPSS 16.0 for Windows. The results shows that student with Reflector and Theorist learning styles access e-learning materials the most. From Spearman Correlation analysis, the relationship between learning styles and students' behavior in e-learning is found to be very weak (rs=.276, p=.000), but statistically significant (p<0.05). In other words, students' learning styles and behavior in e-learning have significant impacts on the improvement or degradation of students' performance. Therefore, from the results of this study, an adaptive KALAM e-learning system which can suits the learning styles of UMP students is proposed. In adaptive e-learning system, students can access learning materials that match the students' learning needs and preferences.

Keywords: E-Learning, LMS, Learning Styles, Log Data, Correlation, Behavioral Tracking

#### Copyright © 2017 Institute of Advanced Engineering and Science. All rights reserved.

## 1. Introduction

Learning Management System (LMS) or often referred to as e-learning, is a web-based system of software applications, which is designed to manage learning content, student interaction, assessment tools, and feedback learning progress and student activitie [1]. LMS allows learning content to be obtained through online, which allows students to view and interact with the learning materials via a web browser using any operating system, computer and mobile device [2]. The use of learning analytics can assist users in ensuring every component of LMS courses can help them to achieve their goals and objectives [3]. When learning is supported by the LMS, then the log files of LMS offers an opportunity to understand the students and teachers activities [4].

Learning styles cannot be ignored because it is part of the process of interaction of teachers and students [5]. It has been argued that if a learner has a strong proclivity for a particular learning style, he or she may experience difficulties with learning material and learning environment that do not support the preferred learning style [6]. Individual difference factors have appeared as a main mediator in many models to predict behaviors of students in e-learning systems [7]. Most previous researches have indicated the typical factors are related to individual differences, including gender, age, experience and education, which significantly determined system implementation.

However, a limited number of studies have discussed the individual difference learning and teaching styles towards the adoption of e-learning in higher education sector especially in developing countries [7]. Teaching and learning styles are significant factors to affect students' and teachers' behavioral intention to use the e-learning systems [8]. As learning styles are related to the way that an individual prefers to learn, it is important that a good teacher recognizes the different learning styles of students in any class, and attempts to present information in ways which will meet individual learning needs [9]. Students from different learning environments tend to have different ideas about teachers, and their perceived teaching styles usually affect their learning behavior, particularly when using e-learning systems [8]. The main result expected from this user behavior analysis is to provide recommendations for the improvement and evaluation of e-learning content. The result of these recommendations can be implemented by institutions such as Universiti Malaysia Pahang (UMP), which uses e-learning in the learning activities. This paper is organized as follows. In section 2, the learning styles based on Honey and Mumford model are reviewed. In section 3, the behavioral tracking in e-learning are presented. The data analysis and results are also presented in section 4. Finally, our work of this paper is summarized in the last section.

## 2. Learning Styles

Honey and Mumford defines learning styles as a description of the attitudes and behaviors that determine the likelihood of way of individual learning [10]. Every student who is studying in any school or university should have its own unique learning style [11]. Learning styles are independent in accordance with the individual's ability and it must satisfy the needs of the student until he or she reaches the desired level of understanding [12].

There are various models of learning styles that have been studied by the researchers since a long time ago, but in this study, we focused on Honey and Mumford model. Honey and Mumford developed their learning styles system as a variation on the Kolb Learning Cycle model as shown in Figure 1.

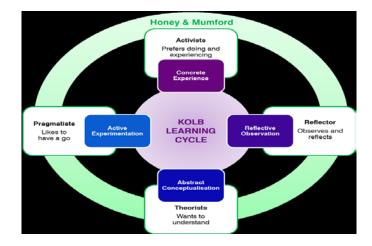


Figure 1. Honey and Mumford Variation on the Kolb System

Honey and Mumford assert that individuals can be classified based on their level of achievement in each stage of the learning cycle using the four classifications [13]. They also state that an individual changes his or her learning style with respect to the given task. Therefore, we conclude that learning styles are static but individuals tend to prefer one style over the others [13]. Characteristics of Honey and Mumford learning styles are illustrated in Table 1. Honey and Mumford proposed the four types of learners react positively in learning environments to different stimuli and resources [9], as shown in Table 2.

Of the four types, Reflectors and Theorists tend to do best in online environments, partly because an online environment might provide them more time to think about their tasks [14]. Activists and Pragmatists also have various characteristics that benefit from online instruction, but do well in face-to-face instruction as well. Table 3 presents e-learning activities for different learning styles [15].

18 🔳

# Table 1. Characteristics of Honey and Mumford learning styles [7]

Learning styles	Characteristics
Activists	Involving themselves fully and without bias in new experiences, enjoys new challenges and solutions, enjoy here and now, have an open-minded approach to learning, enthusiastic about anything new, days are filled with activity
Reflectors	Careful, methodical, thoughtful, good at listening, stand back and ponder about experiences, collecting data and taking the time to work towards an appropriate conclusion
Theorists	Think in a logical manner, objectively and rationally, observe and make theories, they need models, concepts and facts in order to engage in the learning process.
Pragmatists	Keen on trying out new ideas, theories and techniques into practice, search for new idea and experimental, act quickly and confidently on ideas, go straight to the point.

Table 2 Learning	A ativitian has		ning Styles [0]
Table 2. Learning	ACTIVITIES Das	eu un Lear	Tilling Styles [9]

Table El	Loanning / totivit	ee baeea en Ees	
Learning Styles		Learning Activit	es
Activists react positively to	Action learning Business game simulations	Job rotation Discussion in small groups	Role play Training others Outdoor activities
Reflectors react positively to	e-learning learning reviews	Listening to lectures or presentations Observing role plays	Reading Self study/ self-directed learning
Theorists react positively to	Analytical reviewing Exercises with a right answer	Listening to lectures Self study/ self- directed learning	Solo exercises Watching 'talking head' videos
Pragmatists react positively to	Action learning Discussion about work problems in the organization	Discussion in small groups Problem-solving workshops	Group work with tasks where learning is applied Project work

Table 3. Honey and Mumford's Learning Styles in E-Learning [15]

Learning style	Needs in e-learning	Recommended e-learning activity
Activist	Interaction between other students, free form exploration and observation, no strict schedules.	Group works, experimental problem- solving, real-time conversation.
Reflector	Organized studying methods, well outlined lectures, systematic instructions.	E-books, forum conversations.
Theorist	Traditional learning, clearly defined goals, well prepared exercises, tests measuring learning.	Assignments: case study or logical cause-effect, problems and quizzes during the course.
Pragmatist	Experimental possibilities.	Practical exercises, real- time conversation.

Based on Honey and Mumford learning style model, the learning materials for adaptive system are as shown in Table 4.

Behavioral Tracking in E-Learning by Using Learning Styles... (Amira Fatiha Baharudin)

	Table 4. Learning Materials based on Honey and Mannord Moder				
Learning Style	Selected Learning Material				
Activist	activity-oriented learning material with high interactivity level				
Reflector	example-oriented learning material				
Pragmatist	exercise-oriented learning material				
Theorist	theory-oriented learning material				

Table 4. Learning Materials based on Honey and Mumford Model

## 3. Behavioral Tracking in e-Learning

Behavioral tracking is the tracking of user interaction (learning behavior) in e-learning. The parameter of the behavior description in this study is the total number of views of materials. The use of learning analytics can assist users in ensuring every component of LMS courses can help them to achieve their goals and objectives [3]. Logs Report is one of the learning analytics tool available in Moodle LMS, and thus, one method that can be used in learning analytics is log data analysis. When learning is supported by LMS, then the log data (tracks user interaction) of LMS offers an opportunity to understand the students and teachers activities [4].

To determine the learning styles of the students, questionnaire had been distributed to the students by using Google Forms. The questionnaire was constructed based on Honey and Mumford Learning Styles Questionnaire (LSQ). It consists of four styles assessed by 80 items, 20 for each style. Each item requires the student to answer by YES or NO, and only YES will be calculated. A student is considered to be strong in a style if he or she gets 14 to 15 or more on the total items. As for the Activist style, a student will be strong in this style if he or she gets total of 10 YES or more. Distribution of items is according to four dimensions of Honey and Mumford learning styles [10], as shown in Table 5.

Table 5. Distribution of Items According to Honey and Mumford Learning Styles

No	Learning Styles	Total of Items	Item No.
 1	Activists	20	2, 4, 6, 10, 17, 23, 24, 32, 34, 38, 40, 43, 45, 48, 58,
			64, 71, 72, 74, 79
2	Reflectors	20	7, 13, 15, 16, 25, 28, 29, 31, 33, 36, 39, 41, 46, 52,
			55, 60, 62, 66, 67, 76
3	Theorists	20	1, 3, 8, 12, 14, 18, 20, 22, 26, 30, 42, 47, 51, 57, 61,
			63, 68, 75, 77, 78
4	Pragmatists	20	5, 9, 11, 19, 21, 27, 35, 37, 44, 49, 50, 53, 54, 56, 59,
	-		65, 69, 70, 73, 80

The data from week 1 to week 7 of Semester II 2016/2017 is collected from FSKKP UMP students who take the Database System subject. The activities chosen are all materials from Week 1 to Week 7. The action chosen is View, since the students can only view the materials. Figure 2 shows the sample of data from logs report.

🖷 My	ho My	courses	FACULTY	OF COMPUTER S	YSTEMS &	SOFTWARE ENGINEERING	BCI2023	Reports
BCI202	3 DATABASE SY	STEMS -	NAJAH ADIBA	AH BINTI MANSO	2	<ul> <li>All days</li> </ul>		-
Week 5	Material			•	/iew	Educational level Ge	et these logs	
Time	User full name	Affected user	Event	Component	Event	Description	Origin	IP address
5 May. 12:01	NAJAH ADIBAH BINTI MANSOR		Folder: Week 5 Material	Folder	Course module viewed	The user with id '251526' viewed the 'folder' activity with the course module id '45345'.	web	172.21.152.165
2 Apr. 20:03	NAJAH ADIBAH BINTI MANSOR	-	Folder: Week 5 Material	Folder	Course module viewed	The user with id '251526' viewed the 'folder' activity with the course module id '45345'.	web	118.101.72.166
1 Apr. 19:10	NAJAH ADIBAH BINTI MANSOR		Folder Week 5 Material	Folder	Course module viewed	The user with id '251526' viewed the 'folder' activity with the course module id '45345'.	web	118 101 72 166

Figure 2. Sample of Data from Logs Report

The significant of the relationship in this study will be determined by calculating the correlation among the variables. Correlation is the most suitable method to determine

the relationship between variables. The main purpose to use correlation analysis in this research is to understand whether the relationship is positive or negative and the strength of relationship.

Spearman's Rho correlation measurement is one of the non-parametric statistics that is being employed in this study. The correlation between two variables is statistically significant if the significance value (Sig.) of the correlation is less than 0.05. Otherwise, the correlation between two variables is not statistically significant if the significance value (Sig.) derived from the correlation is greater than 0.05.

To gain a better understanding, the hypothesized model was created based on the proposed research hypotheses and observed variables. In this model, both independent and dependent variables are mapped according to the research objectives. Proposed hypothesized models to determine the association between learning styles and students' behaviour in elearning was created as shown in Figure 3.

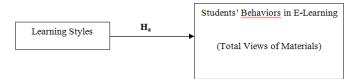


Figure 3. Proposed Hypothesized Models

Based on the hypothesis testing, the null hypothesis is rejected if the significance level is less than 0.05 (p<0.05) or else the null hypothesis is retained if the significance level is greater than 0.05 (p>0.05).

# 4. Data Analysis and Results

The study was conducted among undergraduates who enrolled in Database Subject from Faculty of Computer Systems & Software Engineering at University Malaysia Pahang. LSQ is distributed among the respondents by using the Google Form. However, from 242 responses, only 216 responses were valid for analysis. The rest were rejected due to incomplete answers and also incomplete data from logs.

Table 6 shows the distribution of the overall frequency and percentage for respondents' learning style. The results of the analysis show that Reflector the highest value of percentage of 59.7%, followed by Theorists with 19.9%. Activist learning style is the third highest, where it recorded 17.1 %, and the least desirable learning style is Pragmatist with 3.2%.

Table 6. Learning Style Results					
Learning Style Frequency Percentage (%)					
Activist	37	17.1			
Reflector	129	59.7			
Theorist	43	19.9			
Pragmatist	7	3.2			

Based on the respondents' gender, both male and female respondents have strong preferences in Reflector learning style as shown in Figure 4. However, from this result, we can see that most of the Computer Science students in UMP practiced the same learning style, which is Reflector.

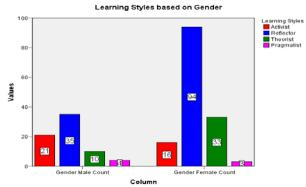


Figure 4. Learning Styles based on Gender

Figure 5 shows the frequencies of total views of materials for each student respective to their learning styles. From observations, students with Reflector and Theorist learning styles have higher number of views of materials compared to students with activist and pragmatist learning styles, since most of the high views are dominated by Reflector and Theorist only.

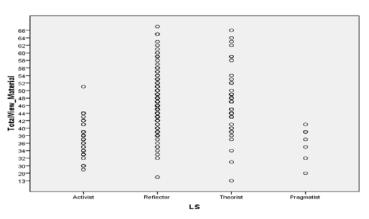


Figure 5. Total Views of Material for Each Student Respective to Their Learning Styles

This shows that student with Reflectors and Theorist learning styles access e-learning the most. The involvement of students in the e-learning system is closely related to the learning style, as this can attract students<sup>11</sup>. Students with Reflector and Theorist learning styles show good interest to e-learning system, while students with Activist and Pragmatist learning styles shows less interest in e-learning and tend to learn the traditional way. From at the findings of this study, it is proven by having Reflector type of learning style had the highest frequency in viewing the materials.

To select the suitable correlation analysis type, the normality test was performed at the first place involving the variables. As the result, the Shapiro-Wilk test found that the significant value (Sig.) is less than 0.05, which the data was not normally distributed (see Figure 6).

Tests of Normality						
Kolmogorov-Smirnov <sup>a</sup> Shapiro-Wilk						
	Statistic	df	Siq.	Statistic	df	Siq.
LS	.321	216	.000	.812	216	.000
Gender	.431	216	.000	.590	216	.000
- 1.000			1			

a. Lilliefors Significance Correction

Figure 6. The Result of Shapiro-Wilk Test of Normality

About the normality test, it was found that learning styles and gender variables have deviated from the normal distributions. Therefore, it was decided to employ non-parametric statistical correlation measurement such as Spearman correlation to find the significant relationship between these variables.

As the result, the relationship between Learning Styles and Students' Behavior in E-Learning is found to be very weak ( $r_s$ =.276, p=.000), but statistically significant (p<0.05). The results of the correlation analysis are presented in Figure 7.

	Correlations		
		LS	TotalView_ Material
LS	Correlation Coefficient	1.000	.276''
	Sig. (2-tailed)		.000
	N	216	216
TotalView_Material	Correlation Coefficient	.276''	1.000
	Sig. (2-tailed)	.000	
	N	216	216
-		Sig. (2-tailed) N TotalView_Material Correlation Coefficient Sig. (2-tailed)	LS Correlation Coefficient 1.000 Sig. (2-tailed) . N 216 TotalView_Material Correlation Coefficient .276" Sig. (2-tailed) .000

Figure 7. Correlation between Learning Styles and Students' Behavior in E-Learning

Hypothesis testing is done based on the correlation analysis for the relationship between learning styles and students' behaviors in e-learning. The result of the hypothesis testing is presented in Table 7.

	Table 7. Hypothesis Testing Re	esult
	Research Hypothesis	Result
H₀	Student learning styles have no	Rejected
	significant impact on student behavior in e-learning.	
Ha	Student learning styles have a significant impact on student behavior in e-learning.	Accepted

The null hypothesis is rejected for the relationship between Learning Styles and Students' Behavior in E-Learning, since the significance value of correlation was less than 0.05. In other words, Learning Styles have significant impacts on Students' Behavior in E-Learning.

## 5. Adaptive e-Learning System for UMP LMS (KALAM)

An adaptive e-learning system which can suits the learning styles of the students is proposed. In adaptive e-learning system, students can access learning materials that match the students' learning needs and preferences<sup>16</sup>. Basically, the system is an information system that has the function to provide recommendations for teaching materials, using the Honey and Mumford learning styles model. Students or users with their first time entering the system will be asked to fill out questionnaires and pre-test. The task of the teacher is to create a bank of questions and create learning materials.

After that, on system, the questionnaire is used to determine the learning style, and pretest is used to determine the knowledge level. Learning styles and knowledge level including the learner model, used to build an adaptive e-learning system, which is a form of adaptive contents selection. Pre-test is a test of the level of students' knowledge of the material to be delivered, which is conducted before the lesson given. The benefit of holding pre-test is to determine the ability of students about the lessons that will be delivered. Table 8 shows the learner attributes and learning object attributes.

Table 8. Learner Attributes and Learning Object Attributes				
Learner A	ttributes	Learning Object Attributes		
Learning Style	Knowledge	Learning Object Type	Learning	
	Level		Object Level	
1.	1.	1.	1.	
Reflector	Apprentice	Graphic (image, charts, symbol)	Initial	
2.	2.	2.	2.	
Theorist	Beginner	Video (audio, animation)	Introductory	
3.	3.	3.	3.	
Pragmatist	Intermediate	Text (word, power point, excel)	Advance	
4.	4.	4.	4.	
Activist	Expert	XML (web, SCORM, LOM)	Professional	

Table 9 Learner Attributes and Learning Object Attributes

Learning Object Attributes are the learning material that will be presented at the recommendation system of learning materials. Learning Object has two attributes, namely learning object type and learning object level. To determine the level of learning materials (Learning Object Level), we must first know the Knowledge Level of students<sup>17</sup>. From Table 8, there are 2 rules, which are MATCH and PARTIALLY MATCH.

- 1. IF learner learning style = learning object type AND knowledge level = learning object level, THEN it is "MATCH".
- 2. IF (learner learning style = learning object type AND knowledge level <> learning object level) OR (learner learning style <> learning object type AND knowledge level = learning object level), THEN it is "PARTIALLY MATCH".

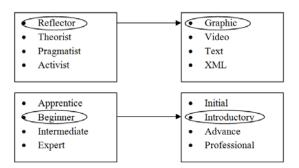


Figure 8. Recommended Learning Materials for MATCH rule

For example, if a student has "Reflector" learning style and "Beginner" knowledge level, recommended materials for the student is "Graphic" type with "Introductory" learning object level as shown in Figure 8. Besides that, other recommended materials which are PARTIALLY MATCH are "Video" type materials with "Introductory" level or "Graphic" type materials with "Initial" level as shown in Figure 9.

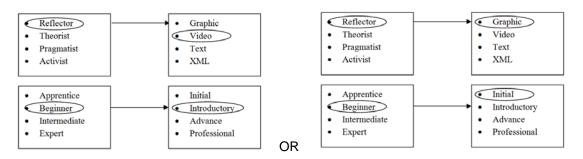


Figure 9. Recommended Learning Materials for PARTIALLY MATCH rule



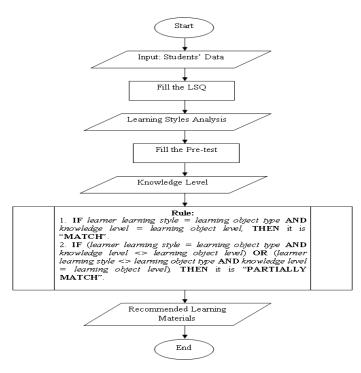


Figure 10. Proposed System Flow for Adaptive KALAM E-Learning

## 5. Conclusion

Based on the analysis, the study showed that most respondents prefer and have strength in terms of Reflector learning styles, followed by Theorists, Activists and Pragmatic. Students with Reflector and Theorist learning styles show good interest to e-learning system, while students with Activist and Pragmatist learning styles show less interest to e-learning system, and tend to learn the traditional way. Reflector broadly used e-learning in terms of viewing the materials uploaded by the lecturer.

However, few students are not engaged on e-learning for viewing the learning materials. The study found weak but significant relationship between learning styles on students' behavior in e-learning. In other words, learning styles has influence on the increase or decrease of students' behavior in e-learning. Therefore, from the results of this study, an adaptive KALAM e-learning system which can suits the learning styles of UMP students is proposed. In adaptive e-learning system, students can access learning materials that match the students' learning needs and preferences.

#### References

- [1] Srichanyachon, N. EFL Learners' Perceptions of Using LMS. TOJET: *The Turkish Online Journal of Educational Technology.* 2014; 13(4).
- [2] Dahlstrom E, Brooks DC, Bichsel J. The Current Ecosystem of Learning Management Systems in Higher Education: Student, Faculty, and IT Perspectives. *EDUCAUSE*. 2014.
- [3] Oliveira PCD, Cunha CJCDA, Nakayama MK. Learning Management Systems (LMS) and e-learning management: an integrative review and research agenda. *JISTEM-Journal of Information Systems and Technology Management*. 2016; 13(2): 157-180.
- [4] Bettoni M, Sadiki J, Mazzola L, Mazza R. Didactical Interpretation of Log Data: The MOCLog Model. 2013.
- [5] Chong OS, Mahamod Z. Gaya Pembelajaran Pelajar Bahasa Melayu Berdasarkan Gaya Pembelajaran Grasha. *Journal of Applied Research in Education.* 2014; 18: 52-66.
- [6] Alshammari M, Anane R, Hendley RJ. Adaptivity in e-learning systems. In Complex, Intelligent and Software Intensive Systems (CISIS), IEEE Eighth International Conference. 2014: 79-86.

- [7] Elkaseh A, Wong KW, Fung CC. The Impact of Teaching and Learning Styles on Behavioural Intention to Use E-learning in Libyan Higher Education. *International Review of Contemporary Learning Research*. 2014; 3(1): 25-34.
- [8] Lin PC, Lu HK, Liu CHIA. Towards an education behavioral intention model for e-learning systems: An extension of UTAUT. *Journal of Theoretical and Applied Information Technology*. 2013; 47(3): 1120-1127.
- [9] Grimmer-Somers K, Milanese S, Chipchase L. Research into Best Practices in e-Learning for Allied Health clinical education and training. Brisbane: Clinical Education and Training Queensland. 2011.
- [10] Honey P, Mumford A. The Manual of learning styles. Maidenhead: Peter Honey. 1992.
- [11] Manochehr NN. The influence of learning styles on learners in e-learning environments: An empirical study. *Computers in Higher Education Economics Review*. 2006; 18(1): 10-14.
- [12] Levy HM. Meeting the needs of all students through differentiated instruction: Helping every child reach and exceed standards. The Clearing House: A Journal of Educational Strategies, Issues and Ideas. 2008; 81(4): 161-164.
- [13] Aljaberi, N.M. University Students' Learning Styles and Their Ability to Solve Mathematical Problems. International Journal of Business and Social Science. 2015; 6(4).
- [14] Mestre L. Accommodating diverse learning styles in an online environment. Reference & user services quarterty. 2006; 46(2): 27-32.
- [15] Kanninen E. Learning styles and e-learning. Master of Science Thesis, Tampere University of Technology. 2008.
- [16] Shute V, Towle B. Adaptive e-learning. Educational psychologist. 2003; 38(2): 105-114.
- [17] Yang YJ, Wu C. An attribute-based ant colony system for adaptive learning object recommendation. *Expert Systems with Applications*. 2009; 36(2): 3034-3047.