

Frontiers in Heat and Mass Transfer





MODIFICATION OF PERFORATED PLATE IN FLUIDIZED-BED COMBUSTOR TO PROVIDE SUFFICIENT AIR SUPPLY IN THE COMBUSTION

Erdiwansyah Erdiwansyah^{a,d}, Mahidin Mahidin^b, Husni Husin^b, Muhammad Faisal^c, Usman Usman^c, Muhtadin Muhtadin^c, Asri Gani^{b,*}, Rizalman Mamat^e

^a Doctoral Program, School of Engineering, Post Graduate Program, Universitas Syiah Kuala, Banda Aceh 23111, Indonesia

^b Department of Chemical Engineering, Universitas Syiah Kuala, Banda Aceh 23111, Indonesia

^c Department of Mechanical Engineering, Universitas Abulyatama Aceh, Aceh Besar 23372, Indonesia

^d Faculty of Engineering, Universitas Serambi Mekkah, Banda Aceh 23245, Indonesia

^e Faculty of Mechanical Engineering, Universiti Malaysia Pahang, 26600, Malaysia

ABSTRACT

The modification of the perforated plate applied in this study aims to provide sufficient air access into the combustion chamber. Burning experiments were carried out with three different types of fuel (such as palm kernel shell (PKS), oil palm midrib (OPM), and empty fruit bunches (EFB). The purpose of the experiment with the modification of the perforated plate is to investigate the combustion temperature and the rate of heat transfer in the boiler. The fluidized-bed combustor (FBC) combustion chamber is used as the combustion chamber. Experimental results were obtained at four different points using a Digital Thermometer with a thermocouple. The experimental results show that the highest heat transfer rate is obtained from PKS fuel of 8.258 W/m for the M-1 measurement point. The measurement results on the M-2 highest heat transfer rate were recorded from OPM fuel of 7.392 W/m. The highest combustion temperature is obtained from OPM fuel, which is 884°C for the M-1 measurement point. The combustion of the PKS combustion process is slightly higher at 896°C. However, the combustion temperature produced during the combustion of PKS shows a less good trend than OPM. Overall, the fuel used in this test can be completely burned and unsaturated by providing sufficient air supply into the combustion chamber. Modification of the perforated plate with the addition of air supply in the combustion chamber is a novelty found in this study.

Keywords: *Perforated plate, Heat transfer rate, Temperature, FBC, Combustion chamber.*

1. INTRODUCTION

Combustion research continues to this day using both solid and liquid fuels. The investigation of the combustion temperature of various types of fuels has been carried out to date. In general, combustion temperature analysis is performed on motor vehicle engines for example (Chaudhari & Deshmukh, 2020; Singh, Kumar, & Agarwal, 2020; Y. Wang, Liu, & Yao, 2021; Su, Zhang, & Chen, 2020). Temperature analysis on combustion engines uses many fossil fuels, diesel, petroleum, and also mixed fuels or additives (Chen, Ilies, Hansen, Pitsch, & Sarathy, 2021; Erdiwansyah, Mamat, Sani, Sudhakar, et al., 2019; Ma, Zhang, & Zheng, 2021; H. Wang & Zhang, 2021). While the analysis of combustion temperature using solid fuels such as palm oil biomass is still very rare in various publications. Palm oil biomass is a source of renewable energy that can be used as a substitute for fossil fuels that are depleting over time.

Perforated plates play a very effective role in the resistance of fire collected from the fuel provided (Nie, He, Zhang, Chen, & Zhang, 2011). The resistance of the perforated plate to the flame is the same as the metal mesh as described in the study by (Jin et al., 2017; Pang, Wang, Han, & Xu, 2015). The main function of the perforated plate is to provide the speed of the flame as described in the study (Chapman & Wheeler, 1926; Wan, Wang, Li, & Luo, 2020). Modified perforated plates can significantly lower the speed of flames downstream as discussed in the (Li et al., 2018; C. J. Wang & Wen, 2014; Wei, Li,

Zhao, & Zhou, 2020). Perforated plates have the potential to extinguish flames.

Investigations into combustion temperatures using solid waste such as palm oil biomass in recent years have begun to be in demand by some researchers. However, the use of palm oil biomass as fuel to analyze combustion temperatures in the FBC fuel chamber is still very minimal and difficult to find in various publications. Palm oil biomass is a renewable energy source that can be used for heating, cooling, and electrical energy. The availability of renewable energy sources in Southeast Asia is also very adequate (Erdiwansyah, Mahidin, et al., 2019; Erdiwansyah, Gani, MH, Mamat, & Sarjono, 2022; Erdiwansyah, Mamat, Sani, & Sudhakar, 2019). The availability of renewable energy sources, especially in Indonesia today is very abundant. Availability of renewable energy sources as reported in the study (Erdiwansyah, Mahidin, Husin, Nasaruddin, Zaki, et al., 2021; Erdiwansyah, Mahidin, Husin, Nasaruddin, Khairil, et al., 2021; Loh, 2017; Shahidul et al., 2020; Wu et al., 2017). However, abundant energy sources cannot be utilized to the maximum.

Previous studies related to flame interactions have also been carried out. While the transition to flame acceleration and quenching has also recently been investigated (Wan et al., 2020). Investigations into combustion temperatures have also been widely presented in various literature. In general, investigations into combustion temperatures and heat transfer are generally conducted using fossil fuels, a mixture of alcohol and fuel additives. However, investigations of combustion temperatures and heat transfer in FBC chambers using solid waste

^{*} Corresponding author. Email: <u>asri_gani@unsyiah.ac.id</u>

2. EXPERIMENT SETUP AND MATERIAL

The experiment applied in this research is to analyze the level of combustion temperature and heat transfer rate on FBC through modification of perforated plates. Solid waste biomass fuel from renewable energy sources such as palm kernel shells (PKS), oil palm midrib (OPM), and empty fruit bunches (EFB) is used in combustion tests. The FBC burn chamber employed in this study is designed as short as shown in **Fig. 1**. The temperature data in the FBC room was analyzed using a HotTemp HT-306 Digital Thermometer. This digital thermometer can measure temperatures up to 1300°C. The redesigned perforated plate, as shown in **Fig. 2**, has a circle form with a hole and two clasps on the edge and one main direction right in the center. The perforated plate serves as an air source for the FBC chamber, allowing the fuel to be injected unsaturated due to the presence of incoming air to mix the fuel. **Table 1** lists the features of the HT-306 Digital Thermometer.



Fig. 1 Schematic Diagram for FBC



Fig. 2 Perforated plate modification for access air

Table 1 Specification Thermometer Digit	tal HT-306.
---	-------------

Component	Measurement	
Power Supply	Baterai 6F22 9V	
Response Time	15 Seconds	
Wide Measuring Range	-50°C ~ +1300°C (-58°F ~ +1999°F)	
Input Sensor	Thermocouple Type "K"	
Resolution	HT-306:1°C/1°F	
Model HT-306	Dual Channel Input	

Fig. 3 depicts research into heat transfer rates in FBC fuel chambers using palm oil biomass solid waste fuels such as palm kernel shell

(PKS), oil palm midrib (OPM), and empty fruit bunches (EFB) with perforated plates. Each of the fuels utilized is 2.5 kg in weight. Fig. 1 shows data collection of heat transfer rate and combustion temperature at four different sites (Hani et al., 2020). The study's analysis for calculating heat transfer rates was used Eq. (1) (Bergman, Incropera, Lavine, & Dewitt, 2011; Holman, 1988).



Fig. 3 Fuel type of biomass palm oil

q

W

$=\frac{1}{\frac{1}{hoAo}}$	$+\frac{ln(\frac{ro1}{ri1})}{k_1} + \frac{ln(\frac{ro1}{ri1})}{k_1} + \frac{ln(\frac{ro1}{ri1$	$\frac{1-T5}{n(\frac{ro2}{ri2})} + \frac{in\frac{ro2}{ri2}}{ki} + \frac{1}{kii}$	(1)
Vhere:			
	T1	= The temperature flame	
	<i>T</i> 5	= The temperature outer wall	
	ro1	= The outer radius of the combustor	
	ri1	= The mine radius of the combustor	
	ro2	= The outer radius of insulation	
	ri2	= The inner radius of insulation	
	ri3	= The radius of the cylinder	
	<i>k</i> 1	= The thermal conductivity of the plate	
	k2	= The thermal conductivity of the insulation	
	ho	= The coefficient heat transfer rate from outer wall to air	
	hi	= The coefficient in the wall from the combust chamber to the inner wall	or
	Ao	= The outer cross-sectional area	
	Ai	= The inner cross-sectional area	

3. RESULT AND DISCUSSION

The research in this work is specifically to analyze the heat transfer rate and combustion temperature level of the FBC indoor combustion process using palm biomass fuel (PKS, OPM, and EFB). The FBC combustion chamber is modified on a two-way hole and the main hole and steering wheel in the middle of the plate is shown in **Fig. 2.** Modify this perforated plate to provide air supply into the FBC fuel chamber so that the fuel incorporated can burn as a whole. Measurements of heat transfer rate and combustion temperature are analyzed at four predetermined points as shown in **Fig. 1**. The end of the analysis results at each point aimed to determine the level of combustion efficiency in the FBC combustion chamber with modification of the perforated plate.

Based on the results of measurements conducted with a Digital Thermometer brand HotTemp HT-306 shows that the heat transfer rate in M-1 reached 8.258 W/m recorded for PKS fuel. While the heat transfer rate obtained from OPM and EFB fuels reaches 7.493 W/m and 6.268 W/m respectively shown in **Fig. 3**. The high heat transfer rate produced by PKS fuel is due to the longer combustion time compared to OPM and EFB. The results of the combustion temperature analysis of the three fuels used showed varying results. Where the trend of combustion temperature from OPM fuel shows the best of PKS and OPM. The combustion temperature analyzed for PKS fuel is 948°C

higher than OPM and EFB respectively 884°Cand 776°Cshown in **Fig. 4.** Tests performed with EFB fuel and temperatures were shown to be more lopsided at the time until the end of combustion. This indicates that the modification of the perforated plate can work well. Modification of the perforated plate can supply enough air so that the fuel is thoroughly inserted and nothing is left shown in **Fig. 5.**

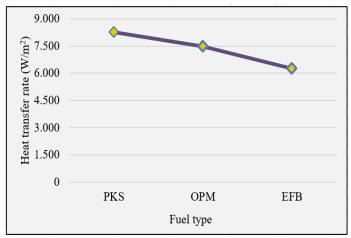
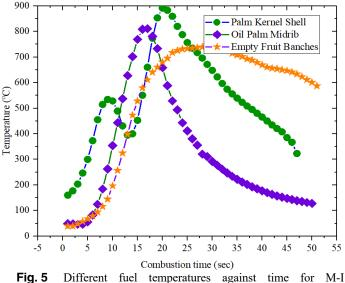


Fig. 4 Heat transfer rate for different fuel



measurements

Analysis of heat transfer rate and combustion temperature measured on M-II showed that OPM fuel was higher than MILLS and EFB. When compared to the transfer heat rate on M-1 shows a difference. This is because the measurement on the M-2 is the end of the fire so when OPM has burned the fire immediately spouts upwards. While the fire burning with PKS and EFB is a little more ramped. The heat transfer rate recorded on OPM fuel reaches 7.392 W/m compared to the PKS of 7.232 W/m and 72.03 W/m for the EFB as shown in **Fig. 6.**

The combustion process with PKS fuel shows a higher temperature trend but is not optimal compared to OPM and EFB. While the combustion temperature trend for OPM and EFB burning materials shows an excellent trend. The maximum temperature obtained from OPM fuel reaches 874°C for M-2, PKS 840°C, and EFB 860°C measurements shown in **Fig. 7.** The decrease in combustion temperature that occurs in PKS fuel is caused by an unstable air supply during combustion. The combustion temperature levels recorded in this study are higher than in previous studies (Hani et al., 2020).

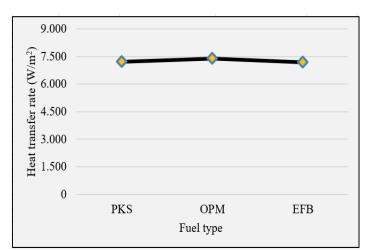


Fig. 6 Heat transfer rate for different fuel

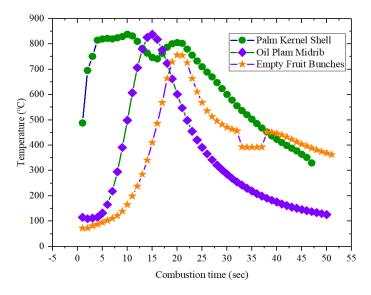


Fig. 7 Level of temperature for different fuel and combustion times (9)

Furthermore, analysis and measurements were performed on the M-3 for heat transfer rates for different fuels and combustion times. The heat transfer rate measured in M-3 shows that PKS fuel is 8.493 W/m higher than OPM and EFB at 6.274 W/m and 5.912 W/m respectively as shown in **Fig. 8**. This measurement is done on a freeboard that is above the combustor or in the room before reaching the boiler.

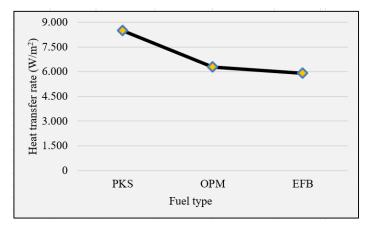


Fig. 8 Heat transfer rate (w/m) for different fuel

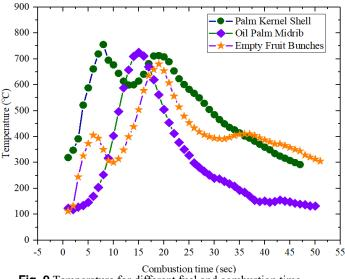


Fig. 9 Temperature for different fuel and combustion time

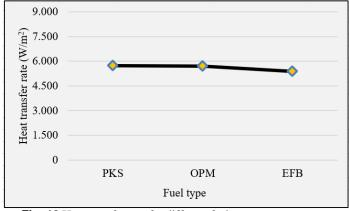


Fig. 10 Heat transfer rate for different fuel

The results of the combustion temperature measurement on the M-3 that OPM fuel show an excellent trend. The maximum combustion temperature of the OPM combustion process reaches 764°C slightly lower than the PKS 971°C. However, the temperature trend displayed from the PKS is not optimal. The trend of temperature is not optimal because the combustion fire from the PKS is uneven so the temperature is displayed up and down as shown in **Fig. 9**.

The latest analysis in this work for the measurement of heat transfer rate and combustion temperature was performed on a chimney (M-4). Measurements at this point are important to monitor the level of combustion temperature and heat transfer rate before reaching the boiler so that boiler heating and released steam can be known. If the combustion temperature gets higher, then the steam that can be converted into energy gets bigger. The results showed that PKS fuel showed a higher heat transfer rate than OPM and EFB. The heat transfer rates of the three fuels used reached 5.728 W/m, 5,695 w/m, and 5.394 W/m respectively shown in Fig. 10. However, the heat transfer rate in M-4 measurements was significantly lower than that of M-1, M-2, and M-3. While the combustion temperature in M-IV decreased significantly from M-1, M-2, and M-3 for all tests performed. The highest temperatures reached 699°C for PKS, 707°C OPM, and EFB 690°C as shown in Fig. 11. The combustion temperature trend of OPM and EFB fuels is better than that of PKS. The trend of combustion temperature from PKS fuel is unstable because the air entering the FBC fuel chamber is not enough. This is because the modified air hole is covered by fuel so that the air does not enter optimally. Based on the results of the overall analysis for heat transfer rates in this study is higher than the research conducted by (Liu, Wang, Li, & Wang, 2021;

Tang & Zhang, 2020; Huang, Li, & Cheng, 2020). Where the research is conducted for analysis in utilizing geothermal energy efficiently. In addition, the results of the analysis conducted in their study showed that the combustion temperature was lower than in this study.

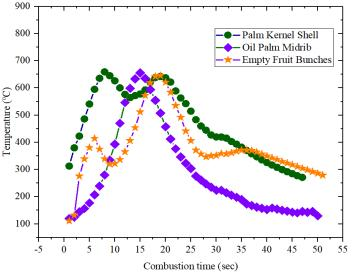


Fig. 11 Profile temperature for different fuel time combustion in the M-IV

Based on the results of the overall analysis that the heat transfer rate for PKS fuel is higher than OPM and EFB. While the combustion temperature of the PKS fuel experiment is higher than that of OPM and EFB.

4. CONCLUSIONS

Heat transfer rates and combustion temperatures in FBC fuels with oil palm biomass fuels such as PKS, OPM, and EFB were studied specifically in this study. Measurements are taken at four separate locations, with the heat transfer rate and temperature determined at each location. Based on the findings of the trials, the following conclusions can be drawn:

- 1. On PKS fuel, the heat transfer rate computed using M-I was 8.258 W/m. On the M-II, the greatest heat transfer rate of 7.392 W/m was observed on OPM fuel.
- 2. For all points studied, OPM fuel has a superior trend than PKS and EFB fuels in terms of combustion temperature. On M-I, the highest combustion temperature obtained with OPM fuel was 884°C. The temperature of the PKS combustion process, on the other hand, was greater at 896°C, but the trend was bad.
- In M-I, the highest EFB combustion process had a heat transfer rate of 6.268 W/m. The greatest combustion temperature of the EBF is only 776°C.
- In comparison to M-1, M-2, and M-3, the measurement findings for M-4 were the lowest.

ACKNOWLEDGEMENTS

This research is supported by the KEMENRISTEK DIKTI and Higher Education Syiah Kuala University, Research institutions, and community service with the contract number of (20/UN11.2.1/PT.01.03/PNBP/ 2021).

CONFLICT OF INTEREST

All authors declare that they have no known competing financial interests or personal relationships that could have appeared to influence the work reported in this paper.

Frontiers in Heat and Mass Transfer (FHMT), 18, 25 (2022) DOI: 10.5098/hmt.18.25

REFERENCES

Bergman, T. L., Incropera, F. P., Lavine, A. S., & Dewitt, D. P. 2011. "Introduction to heat transfer." John Wiley & Sons.

Chapman, W. R., & Wheeler, R. V. 1926. "CCLXXXIII.—The propagation of flame in mixtures of methane and air." Part IV. The effect of restrictions in the path of the flame. *Journal of the Chemical Society (Resumed)*, 129, 2139–2147.

Chaudhari, V. D., & Deshmukh, D. 2020. "Diesel and diesel-gasoline fuelled premixed low-temperature combustion (LTC) engine mode for clean combustion." *Fuel*, 266, 116982. https://doi.org/10.1016/j.fuel.2019.116982.

Chen, B., Ilies, D. B., Hansen, N., Pitsch, H., & Sarathy, S. M. 2021. "Simultaneous production of ketohydroperoxides from low-temperature oxidation of a gasoline primary reference fuel mixture." *Fuel*, 288, 119737..

https://doi.org/10.1016/j.fuel.2020.119737.

Erdiwansyah, Gani, A., MH, N., Mamat, R., & Sarjono, R. E. 2022. "Policies and laws in the application of renewable energy Indonesia: A reviews." AIMS Energy, 10(1), 23–44. https://doi.org/10.3934/energy.2022002.

Erdiwansyah, E., Mahidin, M., Husin, H., Nasaruddin, N., Khairil, K., Zaki, M., & Jalaluddin, J. 2021. "Investigation of availability, demand, targets, and development of renewable energy in 2017–2050: a case study in Indonesia." *International Journal of Coal Science & Technology*, 1–17. https://doi.org/10.1007/s40789-020-00391-4.

Erdiwansyah, Mahidin, Husin, H., Nasaruddin, Zaki, M., & Muhibbuddin. 2021. "A critical review of the integration of renewable energy sources with various technologies." *Protection and Control of Modern Power Systems*, 6(1), 3. https://doi.org/10.1186/s41601-021-00181-3.

Erdiwansyah, Mahidin, Mamat, R., Sani, M. S. M., Khoerunnisa, F., & Kadarohman, A. 2019. "Target and demand for renewable energy across 10 ASEAN countries by 2040." *The Electricity Journal*, 32(10), 106670.

https://doi.org/10.1016/J.TEJ.2019.106670.

Erdiwansyah, Mamat, R., Sani, M. S. M., & Sudhakar, K. 2019. "Renewable energy in Southeast Asia: Policies and recommendations." *Science of The Total Environment*. https://doi.org/10.1016/j.scitotenv.2019.03.273.

Erdiwansyah, Mamat, R., Sani, M. S. M., Sudhakar, K., Kadarohman, A., & Sardjono, R. E. 2019. "An overview of Higher alcohol and biodiesel as alternative fuels in engines." *Energy Reports*, 5, 467–479. https://doi.org/10.1016/j.egyr.2019.04.009.

Hani, M. R., Mahidin, M., Husin, H., Khairil, K., Hamdani, H., Erdiwansyah, E., ... Muhtadin, M. 2020. "Experimental Studies on Combustion Characteristics of OilPalm Biomass in Fluidized-Bed: A Heat Energy Alternative." *Journal of Advanced Research in Fluid Mechanics and Thermal Sciences*, 68(2), 9–28. https://doi.org/10.37934/arfmts.68.2.928.

Holman, J. P. 1988. "Perpindahan Kalor." (terjemahan E. Jasfi). Jakarta: Penerbit Erlangga. (Buku Asli 1986).

Huang, Teng, Xuefang Li, and Lin Cheng. 2020. "Modeling of the Flow and Heat Transfer of Supercritical CO_2 Flowing in Serpentine Tubes." Frontiers in Heat and Mass Transfer (FHMT) 15 (1).

http://dx.doi.org/10.5098/hmt.15.15

Jin, K., Duan, Q., Chen, J., Liew, K. M., Gong, L., & Sun, J. 2017. "Experimental study on the influence of multi-layer wire mesh on dynamics of premixed hydrogen-air flame propagation in a closed duct." *International Journal of Hydrogen Energy*, 42(21), 14809– 14820. <u>https://doi.org/10.1016/j.ijhydene.2017.03.232.</u>

Li, Q., Sun, X., Wang, X., Zhang, Z., Lu, S., & Wang, C. 2018. "Geometric influence of perforated plate on premixed hydrogen-air flame propagation." *International Journal of Hydrogen Energy*, 43(46), 21572–21581. https://doi.org/10.1016/j.ijhydene.2018.09.138.

Liu, X., Wang, Y., Li, S., & Wang, J. 2021. "Convection heat transfer of supercritical CO2 in a single fracture in enhanced geothermal systems." *International Communications in Heat and Mass Transfer*, 123, 105170.

https://doi.org/10.1016/j.icheatmasstransfer.2021.105170

Loh, S. K. 2017. "The potential of the Malaysian oil palm biomass as a renewable energy source." *Energy Conversion and Management*, 141, 285–298. https://doi.org/10.1016/j.enconman.2016.08.081.

Ma, Q., Zhang, Q., & Zheng, Z. 2021. "An experimental assessment on low-temperature combustion using diesel/biodiesel/C2, C5 alcohol blends in a diesel engine." *Fuel*, 288, 119832. https://doi.org/10.1016/j.fuel.2020.119832.

Nie, B., He, X., Zhang, R., Chen, W., & Zhang, J. 2011. "The roles of foam ceramics in suppression of gas explosion overpressure and quenching of flame propagation." *Journal of Hazardous Materials*, 192(2), 741–747. https://doi.org/10.1016/j.jhazmat.2011.05.083.

Pang, L., Wang, C., Han, M., & Xu, Z. 2015. "A study on the characteristics of the deflagration of a hydrogen-air mixture under the effect of a mesh aluminum alloy." *Journal of Hazardous Materials*, 299, 174–180. <u>https://doi.org/10.1016/j.jhazmat.2015.06.027.</u>

Shahidul, M. I., Malcolm, M. L., Begum, S., Hashmi, M. S. J., Islam, M. S., & Eugene, J. J. 2020. Renewable Energy Production From "Environmental Hazardous Palm Oil Mill Waste Materials: A Review." In S. Hashmi & I. A. B. T.-E. of R. and S. M. Choudhury (Eds.) (pp. 902–914). Oxford: Elsevier.

https://doi.org/10.1016/B978-0-12-803581-8.11564-4.

Singh, A. P., Kumar, V., & Agarwal, A. K. 2020. "Evaluation of comparative engine combustion, performance, and emission characteristics of low-temperature combustion (PCCI and RCCI) modes." *Applied Energy*, 278, 115644. https://doi.org/10.1016/j.apenergy.2020.115644.

Su, Fuyong, Guozhi Zhang, and Guojun Chen. 2020. "Research on Application of Heat Of Blast Furnace Slag Water In Multi-Effect Desalination." Frontiers in Heat and Mass Transfer (FHMT) 15 (1). http://dx.doi.org/10.5098/hmt.15.4.

Tang, Linghong, and Weiwei Zhang. 2020. "Study on Thermal and Hydraulic Performance of the Finned Flat-Tube Heat Exchanger with Single Row and Its Optimization." Frontiers in Heat and Mass Transfer (FHMT) 15 (1).

http://dx.doi.org/10.5098/hmt.15.9.

Wan, Y., Wang, C., Li, Q., & Luo, X. 2020. "Experimental study of premixed hydrogen-air flame quenching in a channel with the perforated plate." *Fuel*, 263, 116733. https://doi.org/10.1016/j.fuel.2019.116733.

Frontiers in Heat and Mass Transfer (FHMT), 18, 25 (2022) DOI: 10.5098/hmt.18.25

Wang, Hongjun, and Shihong Zhang. 2021. "Effect of Modified Fly Ash Prepared By Catalytic Combustion Furnace on Ca2+ and Mg2+ in Water." Frontiers in Heat and Mass Transfer (FHMT) 16. http://dx.doi.org/10.5098/hmt.16.6

Wang, Y., Liu, L., & Yao, M. 2021. "Experimental and numerical study on the impact of low-temperature reforming products of BD60 on engine combustion and emission characteristics." *Fuel*, 288, 119621. https://doi.org/10.1016/j.fuel.2020.119621. Wei, H., Li, K., Zhao, J., & Zhou, L. 2020. "Experimental investigation on the propagation of flow and flame in a confined combustion chamber equipped with a single-hole perforated plate." *International Journal of Hydrogen Energy*, 45(56), 32589–32597. https://doi.org/10.1016/j.ijhydene.2020.08.285.

Wu, Q., Qiang, T. C., Zeng, G., Zhang, H., Huang, Y., & Wang, Y. 2017. "Sustainable and renewable energy from biomass wastes in the palm oil industry: A case study in Malaysia." *International Journal of Hydrogen Energy*, 42(37), 23871–23877. https://doi.org/10.1016/j.ijhydene.2017.03.147